

29-31 Richland St. Kingsgrove. Sydney NSW 2208 Australia Phone: 02 9554 9600 | Fax: 02 9554 9433

enquiries@domuslighting.com.au | www.domuslighting.com.au

Installation Manual

NEO-PRO-25-REC

Date: 05/2023

Blk Wht Colour Iemp		
20917 20918 NEO-PRO-25-REC Tri-colour Switchable		

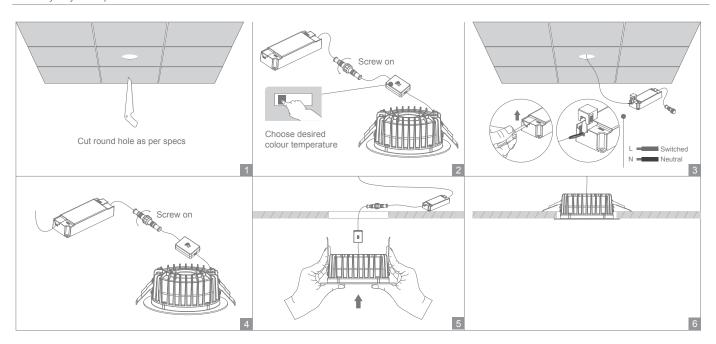
Thank you for purchasing your new NEO-PRO-25-REC Downlight, Please take the time to read and understand the instruction sheet below. Failure to do so may void warranty.

Specifications

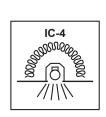
Voltage:	240V	Lumen (±5%):	Warm White 3000K - 2250Lm Neutral White 4000K - 2400Lm White 5700K - 2300Lm	Dimmable:	Yes*		
Power:	25W	Beam Angle:	90°	IP Rating:	65**		
CRI:	≤90	CCT:	3000K - 4000K - 5700K	Lifespan:	50,000hrs		

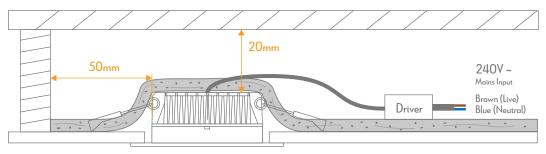
^{*}Fully dimmable with suitable dimmers.

^{**}IP65 from front only.



Minimum clearance distances to flammable building elements.





- The LED driver is NOT suitable for covering with insulation material.
- Warning-Risk of overheating or fire if the clearance distances are compromised.
- The flexible cable cannot be replaced, if this cable is damaged the luminaire will need to be replaced.
- The light source of this luminaire is not replaceable; at the end of life the whole luminaire should be replaced.

Note:

- -The lamp must be installed by professional electrician
- -Ensure the power supply is switched off before fitting this product
- -Do not touch the lamp when in use
- -Keep away from hot steam and corrosive gas